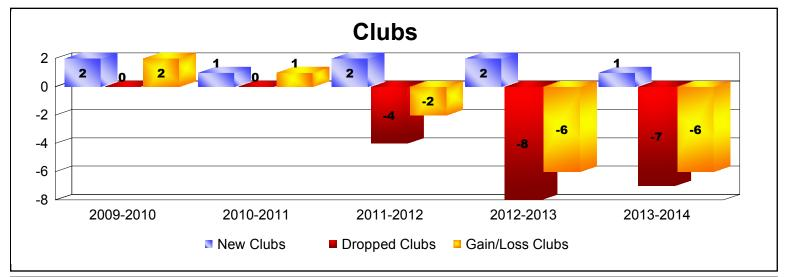
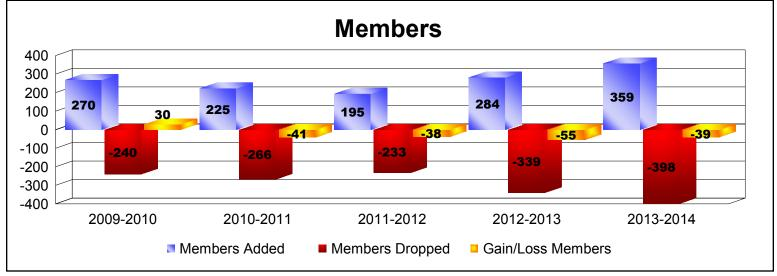
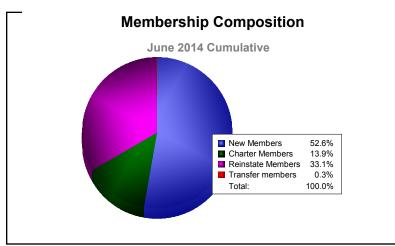
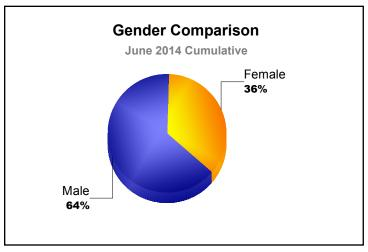
District 413 As of June 2014 Cumulative

Year	New Clubs	Dropped Clubs	Gain/ Loss Clubs	New Members	Charter Members	Reinstate Members	Transfer Members	Total Member Added	Total Members Dropped	Gain/ Loss Members
2009-2010	2	0	2	204	46	14	6	270	-240	30
2010-2011	1	0	1	136	32	52	5	225	-266	-41
2011-2012	2	-4	-2	105	72	11	7	195	-233	-38
2012-2013	2	-8	-6	210	42	30	2	284	-339	-55
2013-2014	1	-7	-6	189	50	119	1	359	-398	-39
Average	2	-4	-2	169	48	45	4	267	-295	-29









MBR0065 Page 1 of 1 9/2/2014 12:30:53PM